

MHHS Webinar: Interface Code of Connection & PKI Policy

Introduction **DIP Manager Interface - Technical Reminder of support Overview** and Q&A Richard Gwatkin & Kevan **Chris Wood** Kevan Gleeson & Rob Golding Facilitated by Kaitlin Jones Gleeson 5 minutes 20 minutes 15 minutes 5 minutes





Please send in your questions using sli.do #MHHS

Questions will be answered at the end of the webinar.

A complete Q&A will be made available on the website.

What we'll cover today



An overview of the DIP Manager



Key components of the Public Key Infrastructure (PKI) Document



Key components of the Code of Connection




Next steps



Reminder of ways to engage



DIP Manager






DIP Manager Overview Settlement Uses DIP to Onboarding Billing send Registration process messages etc. Assurance Change is Suppliers Processes Approved/ Rejected (by DIP Board) payments Audit Subject to Appeal **Budget** Post-Consultation **Change Process** Participant DIP Manager Work with other Based on criteria decides identifies Codes A/R Subject to Appeal potential whether to change raise MHHS PROGRAMME ELEXON

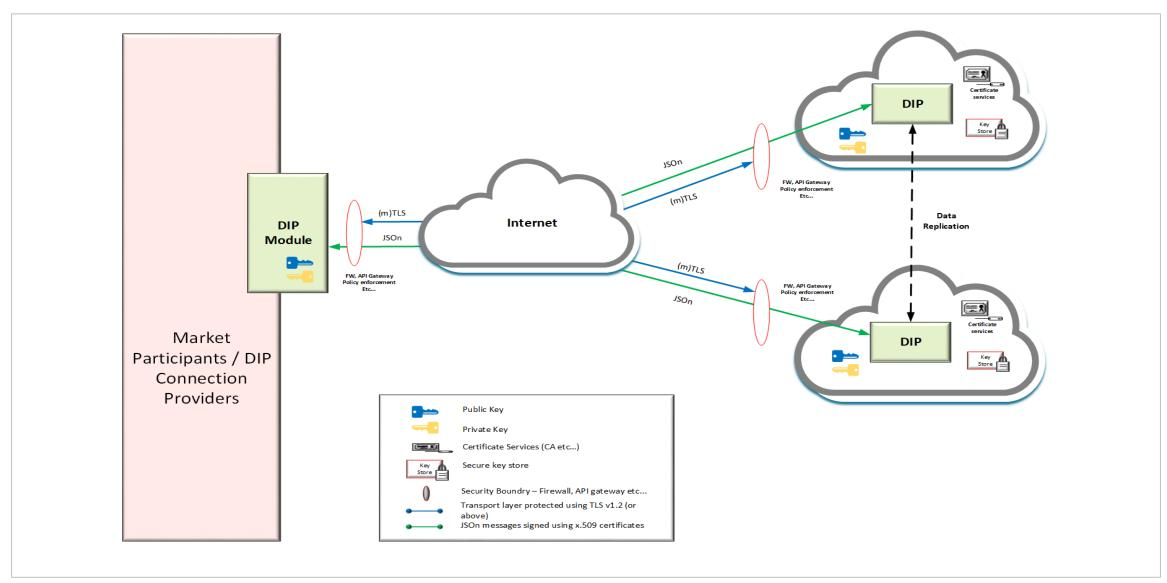
Technical Overview (CoCo & PKI)

Kevan Gleeson & Rob Golding





DIP Overview Slido.com #MHHS





Public Key Infrastructure

PKI Provider

GlobalSign chosen by Avanade as the PKI service provider

PKI Policy

 The DIP will be following similar processes to those implemented by the Faster Switching Programme and, where possible, will use the same terminology

Certificate Governance

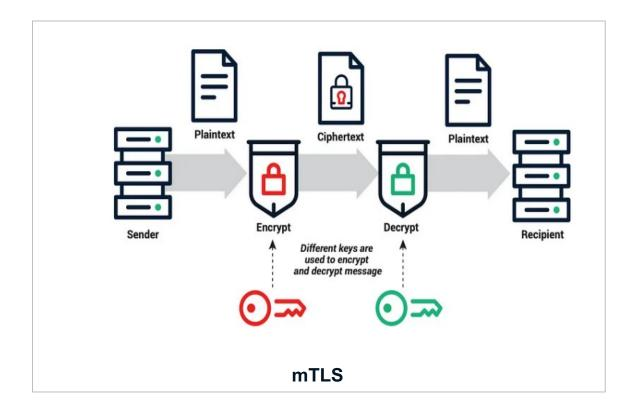
DIP service users will be required to assign the following (where applicable):

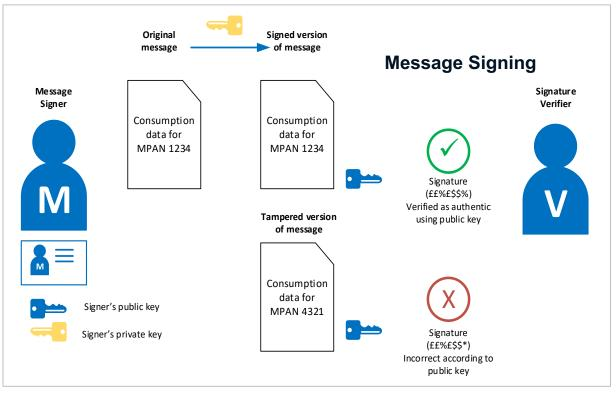
- 1. Nominating officer
- 2. Senior Responsible Office SRO
- 3. Appointed Responsible Office (ARO)
- 4. Technical Contact (TC) Can be employees of another organisation approved by the Market Participant.

Certificate Management

Certificate requests, renewals and certificate revocations can all be undertaken directly from within the DIP User Portal (Self service)



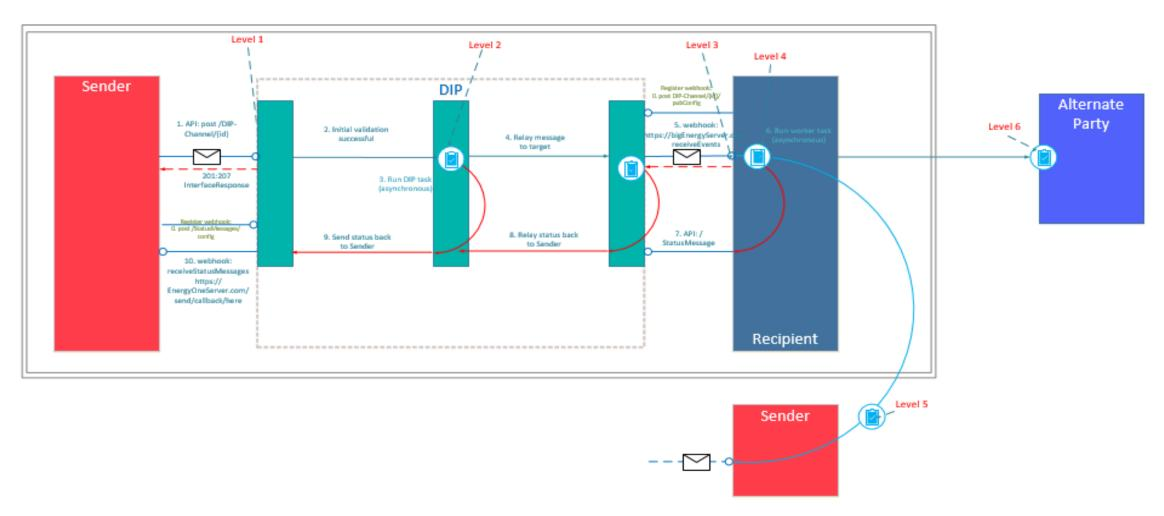






CoCo - DIP Interfaces Slido.com #MHHS

APIs & Webhooks





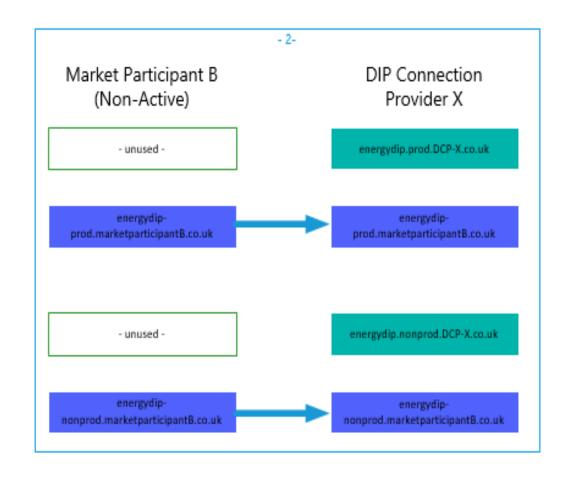
CoCo - Use of Certificates Slido.com #MHHS

How are certificates used in the DIP?

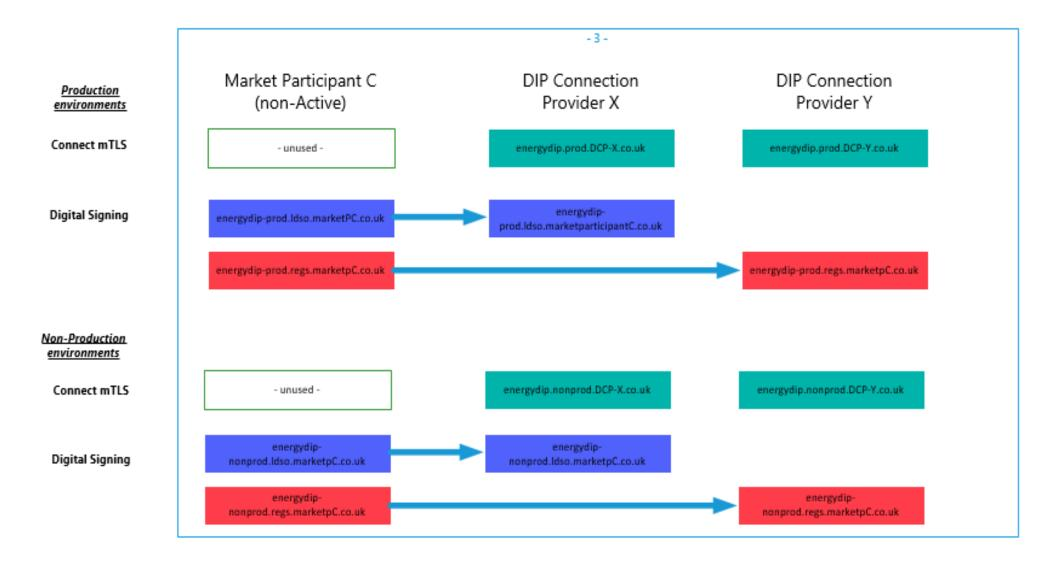
Party	TLS Certificate	Digital Signature Certificate	Notes
Market Participant (active)	Yes	Yes	 DIP Digital Signature Certificate is made available to allow Parties to verify signed messages from the DIP The same certificate is used for both mTLS connections and message signing
Market Participant (non-active)	No	Yes	 These parties give authority to Dip Connection Providers (DCPs) to sign messages on their behalf
DIP Connection Provider	Yes	No	 DCPs supporting multiple clients need only a single connection between their service and the DIP Messages must be signed using a certificate provided by the DIP Market Participant who they are representing



-1-Market Participant A Production (Active) environments Connect mTLS energydipprod.marketparticipantA.co.uk Digital Signing Non-Production environments Connect mTLS energydipnonprod.marketparticipantB.co.uk Digital Signing









A DIP message signature represents digitally signed content using JSON data structures and base64url encoding. A message contains the following values:



X-DIP-Signature

 This represents the message signature



X-DIP-Signature-Date

 This represents the message signature date



X-DIP-Signature-Certificate

 This represents the public key certificate of the sender (private key used to generate signature)

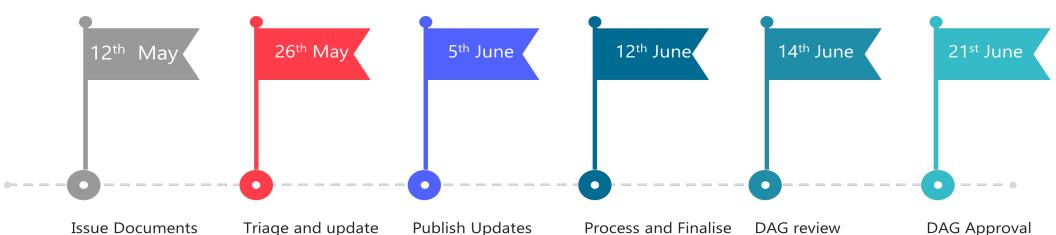


X-DIP-Content-Hash

 Base64 URL encoded JSON payload using UTF-8 Character encoding



CoCo & PKI Timeline



Code of Connections and PKI policy formally issued for consultation. 10 day review process starts.

Runs to 25th May

MHHS Programme to triage and address comments received and update artefacts accordingly. 5 day process starts

Runs to 2nd June.

Publish comment responses and updated artefacts for industry assurance review. 5 day process starts

Runs to 9th June.

Programme to process assurance feedback. Any final amends made prior to submission to DAG

Runs to 13th June

5 day DAG constituency review

Offline approval by DAG following review process





Any questions for the DIP team? sli.do #MHHS

A complete Q&A will be made available on the website.

DIP queries & Technical Support

- If you have a query in relation to the DIP, either contact your PPC representative – or email the PPC team at PPC@MHHSProgramme.co.uk
- For technical support, including access to the Collaboration Base, please contact our IT Helpdesk at ITHelp@mhhsprogramme.co.uk

PPC Bilaterals

- The PPC Team is available for monthly bilateral sessions with all Programme participants
- The sessions are used to enable a two-way conversation between the participants and the Programme – wider Programme team members can join these sessions as requested
- Contact <u>PPC@mhhsprogramme.co.uk</u> to schedule your next meeting

MHHS Website & Collaboration Base

- The MHHS website provides access to publicly available information on the Programme. It includes the latest information on the Programme workstreams, governance, news and upcoming events
- The Collaboration Base is the window to the Programme, providing access to documents for information, collaboration and review
- The Code of Connection and PKI Policy are available to view on the <u>Data Integration Platform</u> (<u>DIP page on the Collaboration Base</u>.

Working Groups

- There are a number of active Level 4 Working Groups which are key for engaging across all elements of the Programme impacted by the DIP
- This includes the Security Design Working Group (SDWG) and the Technical Design Working Group (TDWG)
- These working groups are open to all participants
- If you'd like to attend please email PMO@MHHSProgramme.co.uk

Newsletter

- · The Clock is the Programme's weekly newsletter
- It provides you with updates and key information to support delivery of the Programme
- It signposts events, plans, reporting, and documents to assist in planning, design, development, testing and delivery
- To sign up, please contact the PPC team <u>PPC@mhhsprogramme.co.uk</u> or register by clicking in the footer of any page on the <u>MHHS</u> website

